Supplyside West 2008: EFA Workshop

Long Chain Omega-3's: Strategies for Product Development and Commercial Success.

Ian Newton Managing Director CERES Consulting.



Long Chain Omega's: Strategies for Product Development and Commercial Success

- Milestones/History
- Market size and growth
- Key issues
- Commercial Drivers for success
- Future view



Milestones and Historical Perspective

- 1780: Fish oil (CLO) taken for arthritis relief
- 1935: Prostaglandins (PG) discovered
- 1970: Eicosanoid, leucotriene, prostaglandin metabolism elucidated
- 1971: Prostaglandins recognized as causing bad inflammatory health effects
- 1971: Dyerberg & Bang showed diet high in LC lipids reduced heart disease
- 1982: Nobel prize awarded for PG discovery and role in human health
- 1985-1990: Benefits of LCP shown for the developing embryo and infants
- Late 1980's: Growing scientific data on benefits of LCP for CVD
- Late 1980's-eary 1990's: supplements of LCP launched for CVD and general health
- Early-Mid 1990's: Large ingredient companies enter fish oil business and specialty refining commences. Investments made in research and marketing
- Early 2000's: Explosion in science papers on LCP, NGO recommendations and governments permit fortification, some RDA's developed



Long Chain Omega-3's The Event(s)

- 1971: Dyerberg & Bang showed diet high in LC lipids reduced heart disease
- 1985-1990: Benefits of LCP shown for the developing embryo and infants Late 1980's: Growing scientific
- data on benefits of LCP for CVD, and other diseases
- Late 1980's-early 1990's: Many supplements with LCP launched for CVD and general health
- Early-Mid 1990's: Large companies enter LCP business specialty refining, investments in research and marketing

Early 2000's: Explosion in LCP science, NGO recs. and governments now permit fortification

"What it Meant"

You need to eat whale blubber every day!

Confirms the benefits of LCP but LCP difficult to refine, formulate, expensive

Many Gov's see LCP as drugs requiring expensive clinical data

Supplement Co's make many varied claims and products seen by consumers as 'Snake Oil", and too good to be true. Key health professionals skeptical/non supportive.

New food forms developed. Gov's not convinced of health benefits, no RDA's, few recs. Health professionals more positive

Food forms variable quality, food companies with little interest, commercial potential unclear. DS sector strong growth.

H Professionals supportive, wide media, H Claims limited, food fortification still difficult, expensive.





"... and every day you should eat something from each of the five basic food groups: fried fish, boiled fish, stewed fish, baked fish and raw fish!"



Omega-3's Today: The Grades

Measurement	Parameter	Score
Science	Quantity/quality	B+
Government Recommendations	US, Global, RDA's etc.	C+
Health/label Claims	Available, friendly	B-
NGO Support	Number, relevance of group	В
Consumer Awareness	USA, global	В
Product Forms available DS Funct. Food	Provide, no taste issues, stable, easy to use	A B-
Product Quality	Raw material ingredients	B+
Raw material supply	Availability FO, future sources	Α



Omega-3's: Large & Growing Science Base

- 16,000 published papers
- Meta analyses show health benefits in many areas
- Excellent rationale based on the science and the human inflammatory response
- Brain and eye function with a well documented need for DHA (EPA?)
- IOM Reviews
- AHRQ Reports 3/2004 confirm the science
- Very long history of use
- Gene signaling by omega-3's the new frontier for research



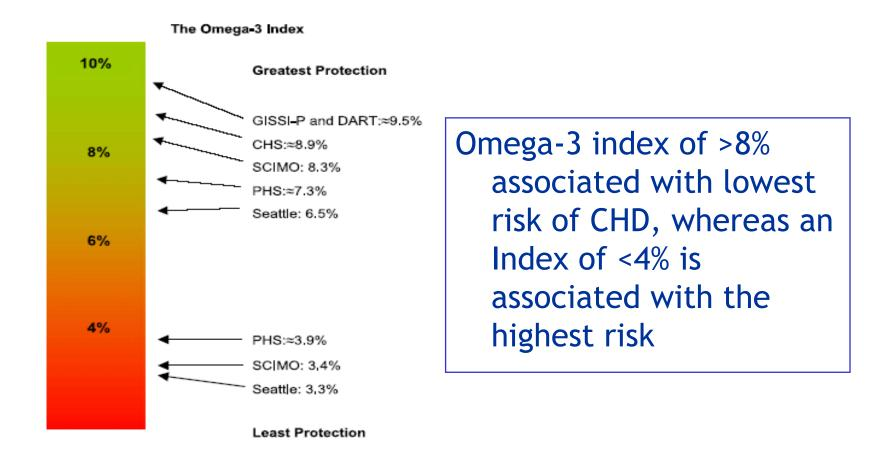
Clinical Conditions with Possible Involvement of Omega-3 EPA/DHA

- Coronary heart disease
- Hypertriglyceridemia
- Hypertension
- Atherosclerosis
- Thrombosis
- Vasospasm
- Mental/visual development

- Depression
- Cognitive
- Rheumatoid Arthritis
- Allergic asthma
- Inflammatory diseases (e.g. GI tract)
- Premature birth
- Cancer



The Omega-3 Index





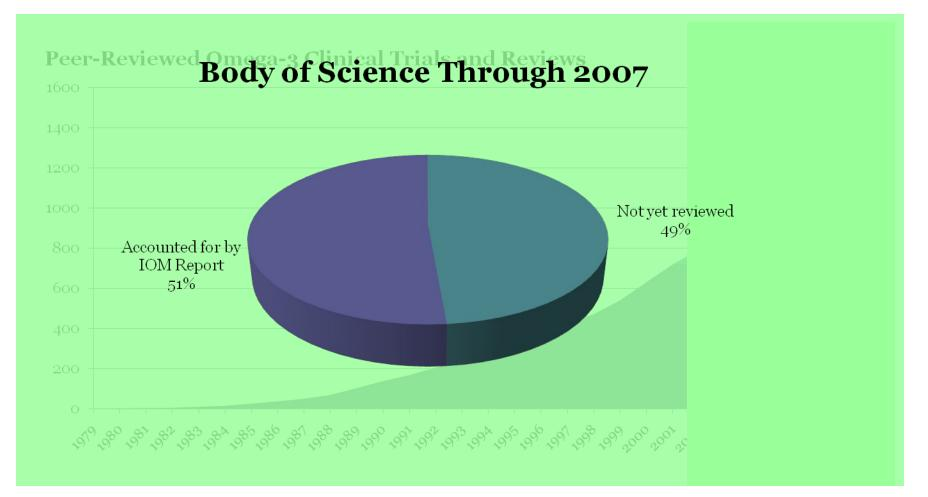
Harris & von Schacky Prev. Med. 2004

DHA Essential for Fetus and Newborn

- Human milk contains DHA
- DHA passes through placenta and is accreted in brain and eye
- Intellectual performance, psychomotor development and visual function are better in breast-fed babies
- DHA supplementation improves development of formula-fed infants



A significant part of the body of science for omega-3s has never been accounted for





Copyright Ceres Consulting 2008

Source: NIH Pubmed Database

Omega-3 LC-PUFA Science

Target concentration LC PUFA EPA LC PUFA DHA LC PUFA EPA

LC PUFA DHA LC PUFA DHA

LC PUFA EPA LC PUFA DHA

LC PUFA EPA LC PUFA EPA/DHA Target indication Heart health Infant/toddler brain/vision Enteral Nutrition

Elderly Cognition Depression/mood suicide, child behaviour

Joint health Elderly, dementias ALZ Skin, allergy, GI Elderly AMD, diabetes Scientific evidenceGov Rec's.UnequivocalYesVery strongYesExcellent scienceYes

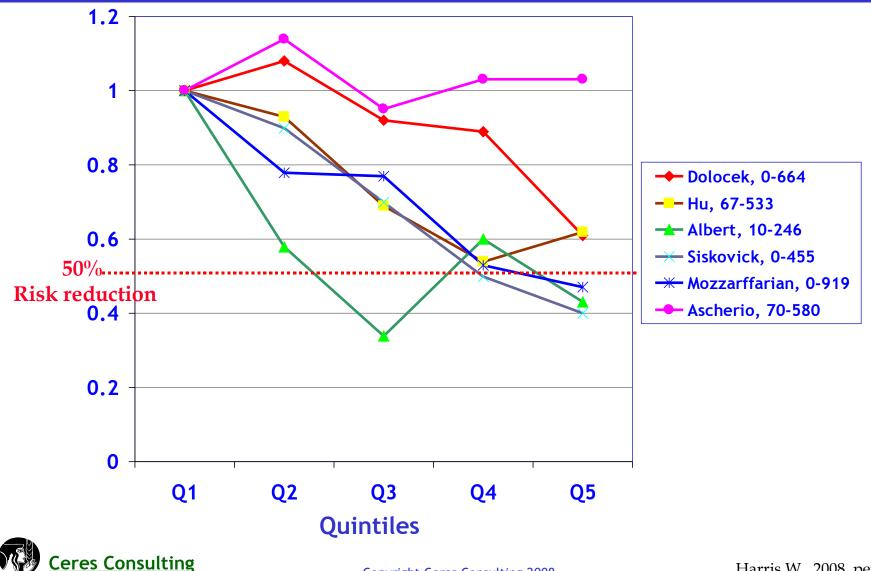
Strong Considerable science

Sound rationale, varied results Science building

Emerging science Emerging science



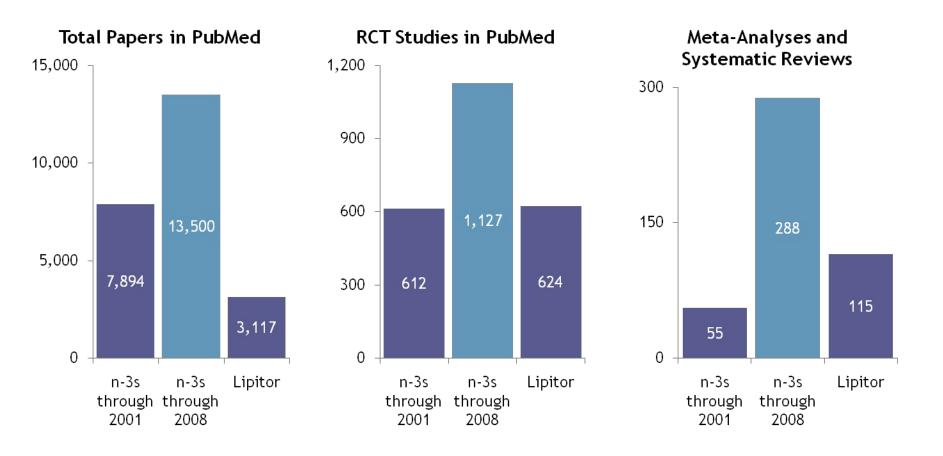
Relative Risk Odds for Six LC Omega-3 Trials at Varying Dietary Intakes EPA/DHA per day.



Copyright Ceres Consulting 2008

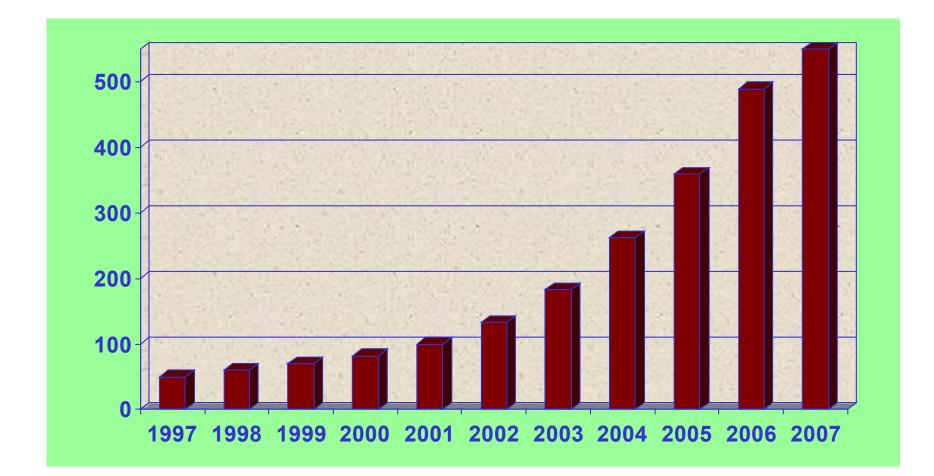
Harris W. 2008 pers com.

Published Papers on Omega-3 PUFA's





US Fish Oil Sales Retail 1997-2007 (\$ millions)







2007 Top Supplements by Sales

2007 rank	Supplement Product	2006	2007	07g	2007 rank	Supplement Product	2006	2007	07g
1	MultiVitamins	4,322	4,492	3.9%	21	Other specialty	177	198	11.8%
2	Sports Powders/Formulas	2,009	2,165	7.8%	22	Digestive Enzymes	181	196	8.3%
3	Weight-Loss Meal Supplements	2,067	2,154	4.2%	23	Mangosteen Juice	147	191	29.9%
4	Calcium	1,007	1,056	4.9%	24	Sports Pills	132	144	9.0%
5	B Vitamins	998	1,042	4.4%	25	green tea	144	139	-3.4%
6	Vitamin C	864	884	2.3%	26	garlic	150	137	-8.7%
7	Glucosamine/Chondroitin	803	831	3.5%	27	echinacea	125	126	0.6%
8	Homeopathics	710	781	9.9%	28	saw palmetto	129	125	-3.1%
9	Other vitamins	602	663	10.2%	29	Chromium	115	108	-5.8%
10	Fish/Animal Oils	486	627	29.0%	30	ginkgo biloba	102	107	4.4%
11	CoQ10	381	413	8.3%	31	MSM	104	105	0.5%
12	Vitamin E	409	391	-4.3%	32	SAMe	101	102	1.1%
13	Probiotics	301	366	21.3%	33	Goji Juice	65	98	50.4%
14	Vitamin A/Beta Carotene	290	315	8.6%	34	ginseng	96	95	-0.5%
15	Meal Medical/Wt Gain	295	308	4.3%	35	Bee Products	92	95	3.2%
16	Noni Juice	256	277	8.4%	36	Melatonin	81	93	14.1%
17	Magnesium	240	271	13.1%	37	milk thistle	91	93	1.9%
18	Iron	237	253	6.8%	38	psyllium	84	87	3.0%
19	Plant Oils	223	253	13.6%	39	5 HTP	79	83	5.8%
20	Sports Drinks (for core sports)	202	227	12.5%	40	Potassium	74	78	4.3%



Key Issues/Success Drivers for Omega-3's

- Government recommendations (RDA's,
- Health Claims- few available, US and UK
- TG not recognized as major CVD factor
- Health professional support
- Consumer awareness/confusion (EPA, and ALA, good fats, plant oils vs fish oils)
- Too many health benefits, confuses consumers
- Quality of raw materials: safety, supply
- Taste/stability (RM and food forms)
- Food companies slow to fortify
- Safety (unfounded)



Omega-3 / DHA & EPA Recommendations

- Institute of Medicine (IOM) US (2002/2005)
- Dietary Guidelines for Americans (USDA Food Guide Pyramid) (2005)
- PeriLip Consensus Conference EU (2005)
- American Heart Association (2002/2006/2007)
- Food Standards Agency UK (2004)
- Child Health Foundation (2001)
- International Society for the Study of Fats and Lipids (ISSFAL) (1999)
- World Health Organization (1994/2003)
- British Nutrition Foundation (1992/2000)

FDA issued a qualified health claim for Omega-3 fatty acids (2004)

 "Supportive but not conclusive research shows that consumption of EPA and DHA omega-3 fatty acids may reduce the risk of coronary heart disease."

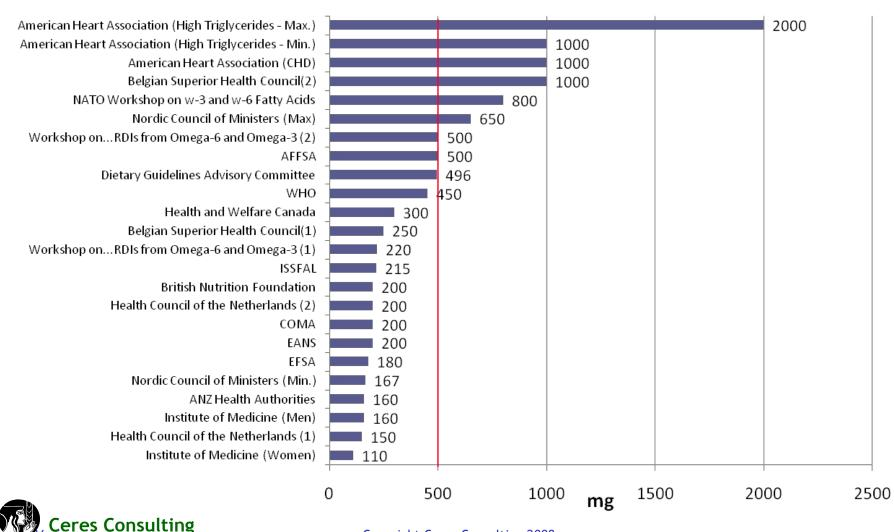
IOM Macronutrient Report (2005)

- AI (calculated) for DHA and/or EPA 160 mg for good health
- AMDR advises consumption of 133-267 mg/day DHA (and/or EPA) to reduce risk of cardiovascular disease

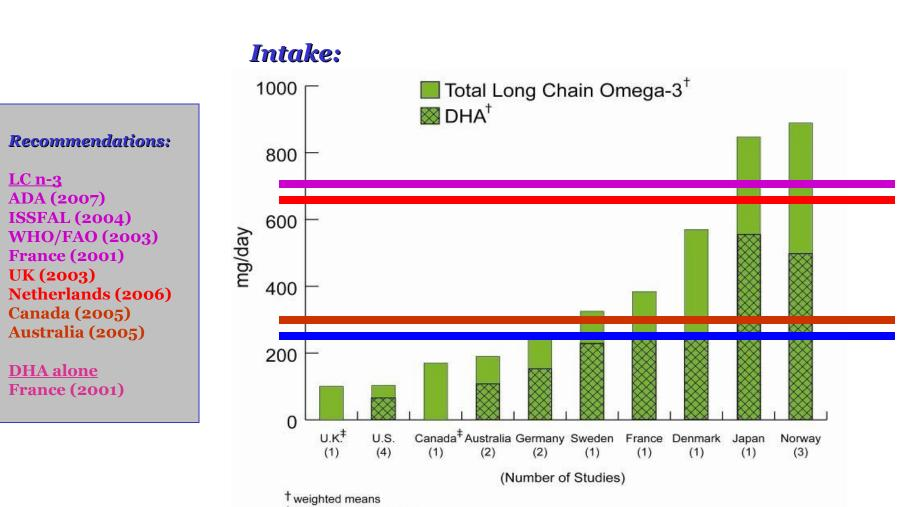


Numerous health bodies have set intake recommendations

Daily EPA/DHA Intake Recommendations from Global Health Bodies



Current Global Adult Intakes versus Recommendations of Long-Chain Omega-3s



‡ DHA data not available

Ceres Consulting

Copyright Ceres Consulting 2008

List of sources available upon request

Commercial Drivers for Future Success: NGO's

- American Heart Association
- American Dietetic Association
- ISSFAL
- ESPGAN, PeriLip
- Pediatric Organizations
- Cardiology Associations
- Nutrition Groups



Commercial Drivers for Future Success: Science

- Continued science data
 - CVD
 - Infant
 - Vision
 - Joints
 - Alzheimers/cognitive
 - Asthma/allergy
 - Diabetes



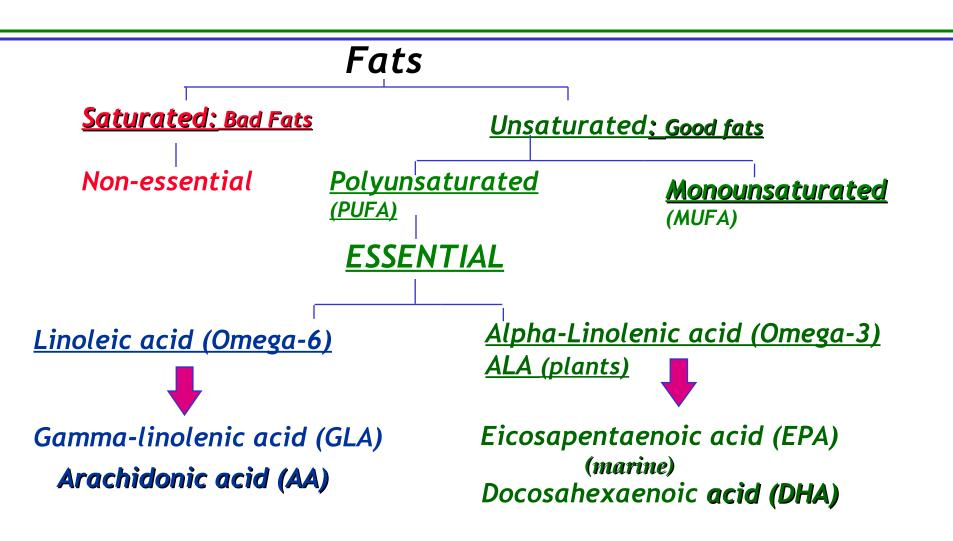
Commercial Drivers for Future Success: Consumer Awareness

- Globally very high awareness, critical mass reached
- Consumer use of supplements, now 8% US population take on a daily basis
- Interest in fortified foods high
- Consumer confusion on types of Omega's, terms used, varied health benefits. Fish oil vs Flax oil, ALA:EPA:DHA



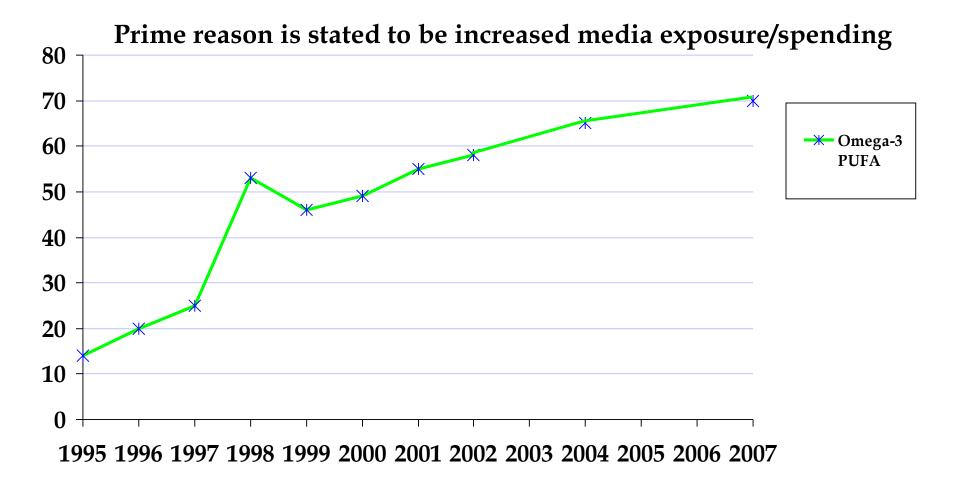
Classification of Fats....







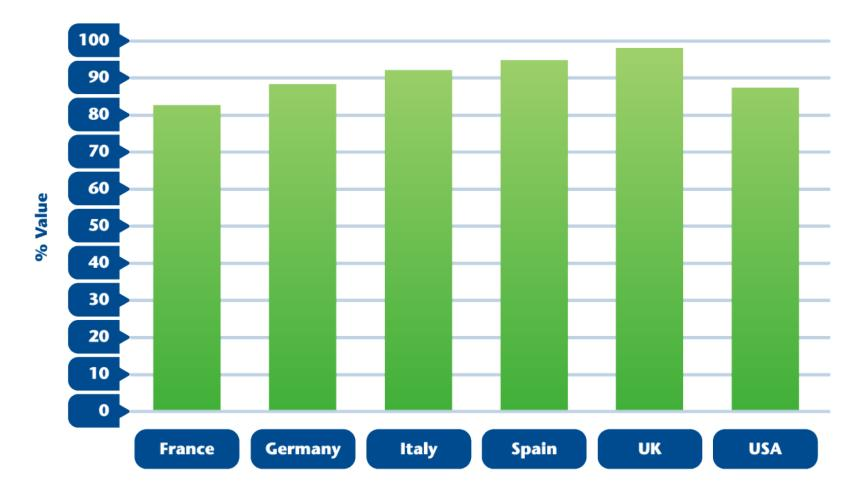
Awareness Among Users USA





Frost/Sullivan & DSM

Consumer Awareness of term Omega-3





Recent paper highlights flax oil superior to fish oil as a source of n-3' s

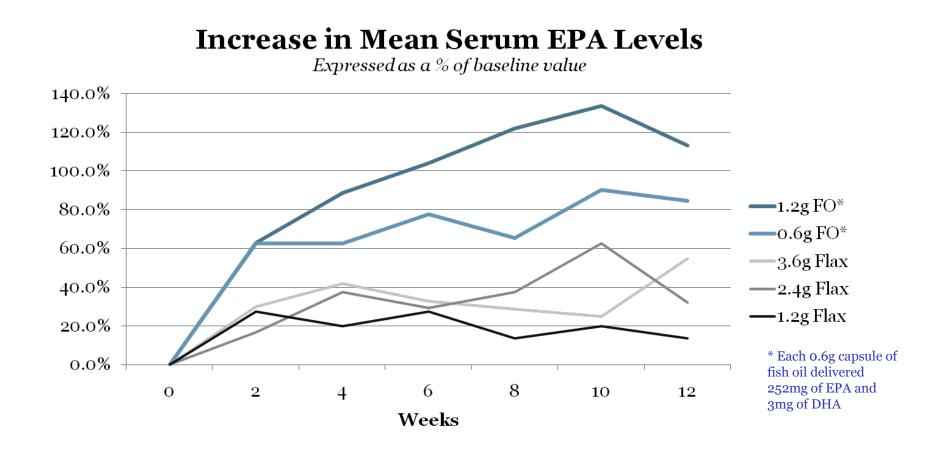
- The increase in serum longchain n-3 levels was uniform for fish oils, but increases from flax oil were much more variable





Source: Barceló-Coblijn et al, Am J Clin Nutr, 2008;88:801-9

Low levels of fish oil intake led to higher levels of LCn-3s than high intakes of flaxseed oil





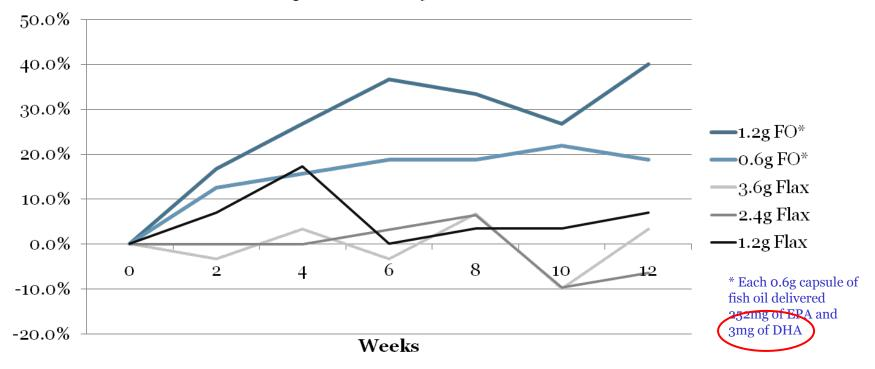
Copyright Ceres Consulting 2008

Source: Barceló-Coblijn et al, Am J Clin Nutr, 2008;88:801–9

Fish oil led to higher serum levels of DHA, flaxseed oil did not

Increase in Mean Serum DHA Levels

Expressed as a % of baseline value





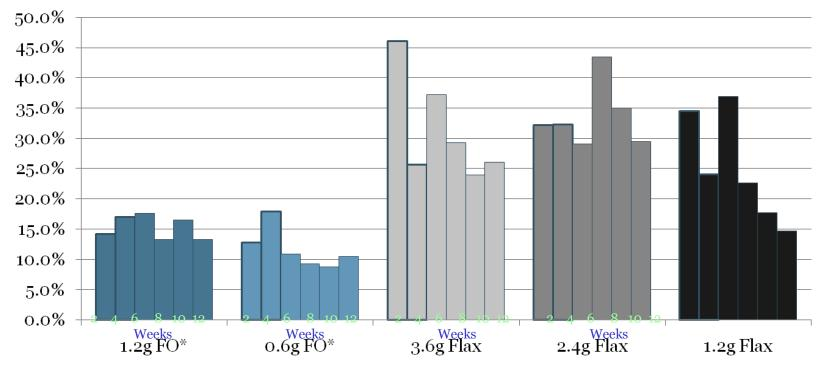
Copyright Ceres Consulting 2008

Source: Barceló-Coblijn et al, Am J Clin Nutr, 2008;88:801–9

The increase in serum LCn-3 levels was uniform for fish oils, but from flax oil were much more variable

Standard Deviation of Serum EPA Levels

Expressed as a % of mean values



* Each 0.6g capsule of fish oil delivered 252mg of EPA and 3mg of DHA



Copyright Ceres Consulting 2008

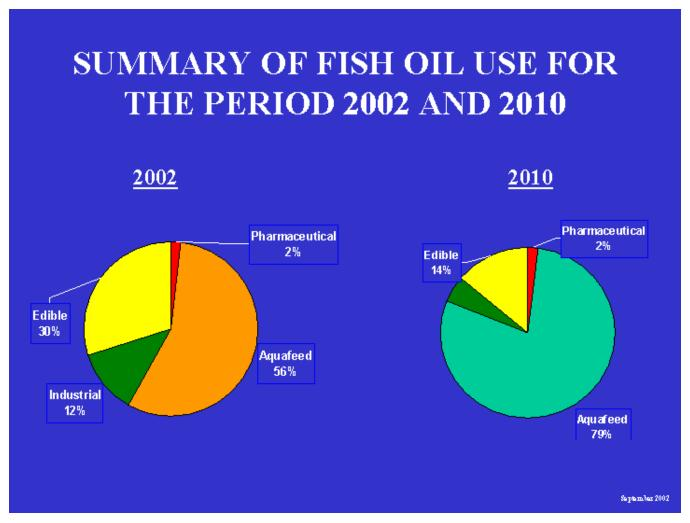
Source: Barceló-Coblijn et al, Am J Clin Nutr, 2008;88:801–9

Commercial Drivers for Future Success: Quality/Quantity

- Monographs (GOED)
 - EU ands US monographs, specify amounts omega-3's, heavy metals, dioxins, oxidized molecules
- GOED Activities
 - Trade support, science support (Purdue Univ.), science writers support, consumer media support. Legislation; recommendations, claims, legislation
- Fish Stock sustainability.
 - Really a non issue but perceived by media/consumers to be a problem due to declining stocks of fresh fish.
 - Fish oils do not come from the main fish stocks.
 - Around 100,000,000 tons fish caught per year of which 90% of industrial fish catch goes to aquaculture, so still plenty of supply for human use. Fish oil is a by product of fish meal production.

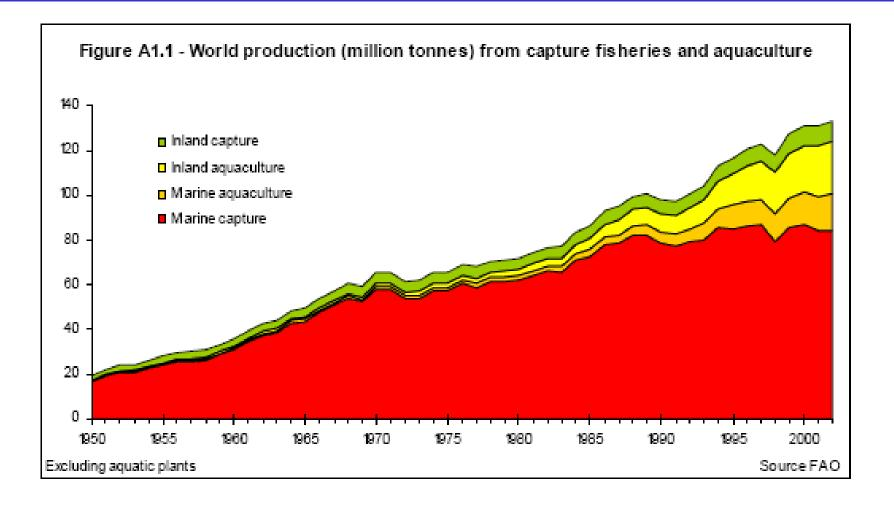


Fish Stocks: Fish Oil Use 2002-2010



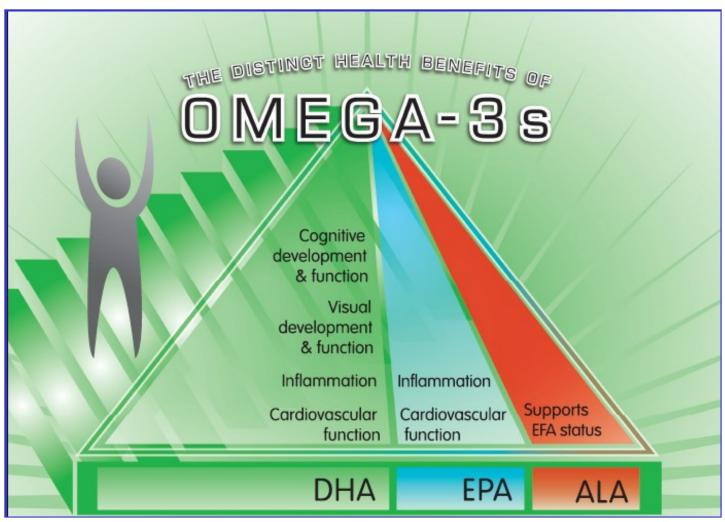


World Fishery Catch 1950-2000 (FAO)





The Many Distinct Benefits of Omega-3s



Ceres Consulting

Positioning of Omega 3 Fatty Acids

Fatty acid	Category	Target group	Health target
EPA	Enteral clinical nutrition	Patients	Immune system
	Dietary supplement	Population	Joints (rheumatoid arthritis)
DHA	Infant nutrition	Infants	Brain + eye development
	Maternal nutrition	Pregnant mother	Brain + eye development
	Maternal nutrition	Lactating mother	Brain + eye development
	Dietary supplement	Population	Brain function (cognition, behavior, mood)
	Dietary supplement	Population	Eye (macula degeneration, dyslexia, dark adaptation)
EPA/DHA	Mainstream food	Population	Heart



Marketing Dietary Supplements: Then and Now

- Initially refined oils primarily for CVD (18/12)
- Highly refined oil now shifting to Concentrates
- Life stage marketing, primarily adults/seniors
- Varied ratios EPA:DHA
- Specialty marine oils (salmon, tuna, krill) niche markets.
- CVD engine and many niche products created
- DHA for cognitive benefits
- EPA benefits for infants and ALZ





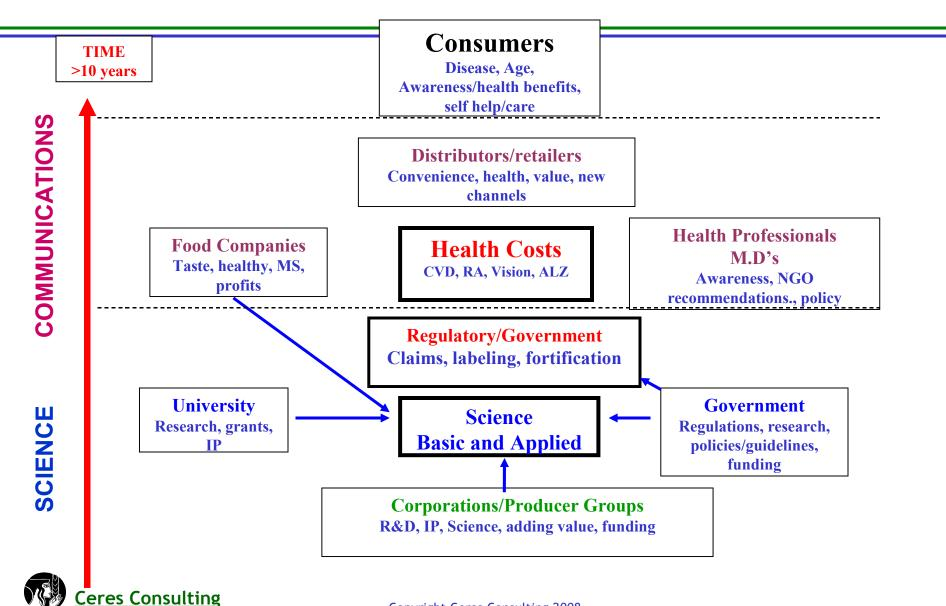
Functional Foods: Then and Now

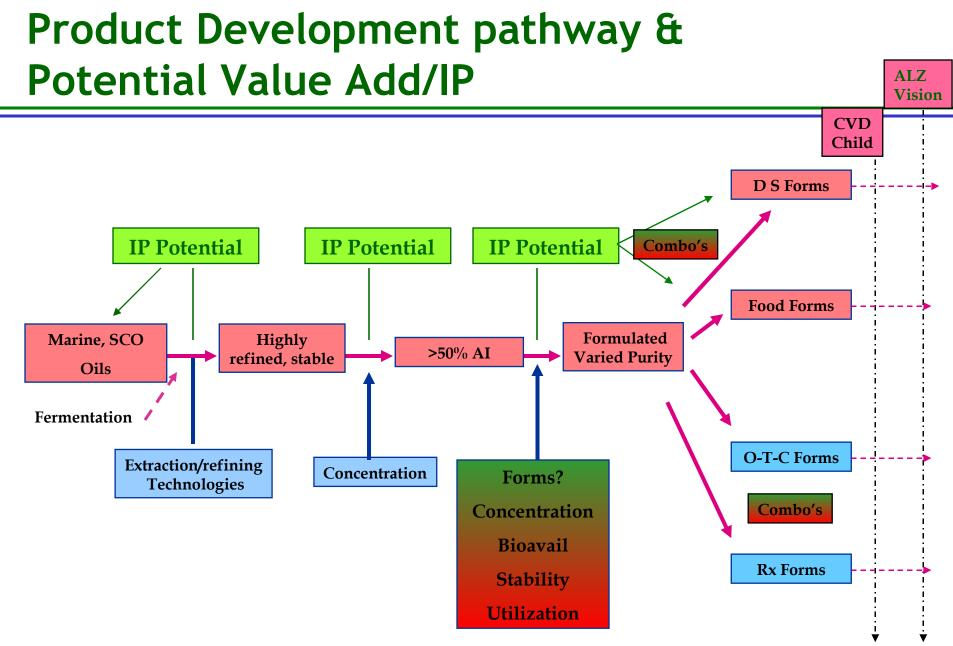
- "Good" quality oils promoted where ever we could find interest; spreads, breads, bars, surimi. Sometimes omega-3 added to help a "failing" product.
- Excellent quality oils in virtually any food, without taste compromise. Longer shelf life and stability still needs work
- Smaller innovative companies looking for advantage (niche opportunities)
- Major companies now aggressively looking to push bottom line revenues with big SKU's
- Need to move from CVD to over the session rather than niche areas.






Success Factors & Key Inter-relationships







From Fishes to Drugs.....and beyond



New Frontier 10-20% EPA GMO 30-40% EPA



Success Stories, Product Launches with Omega-3's (Mintel data)

	<u>2004</u>	<u>2005</u>	<u>2006</u>	<u>2007</u>
Total New Total EU Total USA	120	NA 291 315	250	NA 723 541
Types	Baby Food Bakery Meats		Dairy Yoghurt Spreads Beverages Snacks Juices	

Conclusion moving from niche to mainstream.



Mintel Consumer Study 2007 Summary

- Awareness reached globally
- Confusion regarding ALA, EPA, DHA and the need for message consistency
- 30% persons buying food specifically buy food with omega-3's
- US functional food market estimated at \$600-700 million in 2007.
- DS market at \$489 million (NBJ),
- 8% of US population taking DS daily
- Market growth dependent on honest claims
- Market depends on regulation and validation through research
- Competing food additives such as antioxidants, probiotics, carotenoids, etc

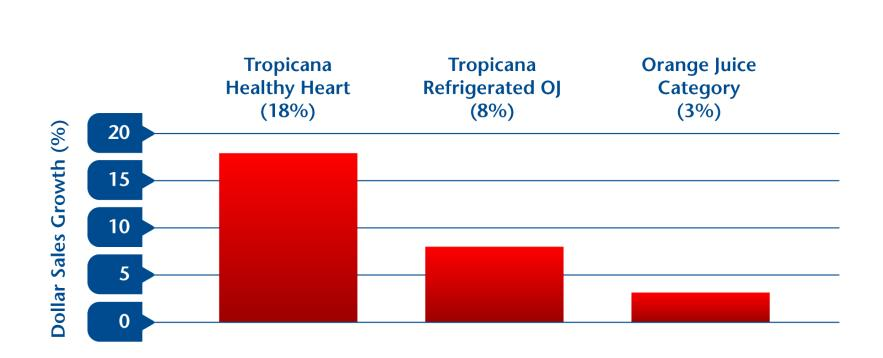




Global new Products with Omega-3's



Dollar Sales Growth (2006-'07): Tropicana (USA) Healthy Heart Orange Juice

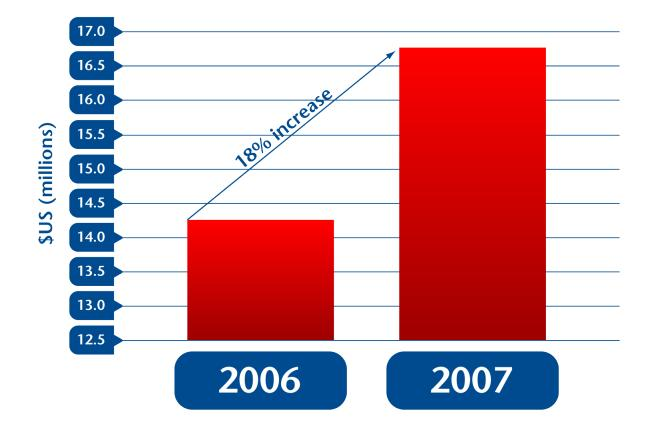




Copyright Ceres Consulting 2008

Source: IRI Infoscan Reviews 2006, 2007 calendar years

Sales of Tropicana Healthy Heart Orange Juice



While Tropicana Healthy Heart sales increased by 18%, sales of Tropicana refrigerated orange juice actually decreased by 8% and the whole orange juice category increased by only 3%



Copyright Ceres Consulting 2008

Source: IRI Infoscan Reviews 2006, 2007 calendar years

Market Segmentation.....Too Much?

Segment	CVD	Brain	Joints	Vision
Seniors	Х	Cognitive ALZ	Х	AMD X
Adult Female Male	X X	Depression Suicide	X X	
Children		Learning, IQ ADHD ADD		Х
Infants		Development IQ		Х

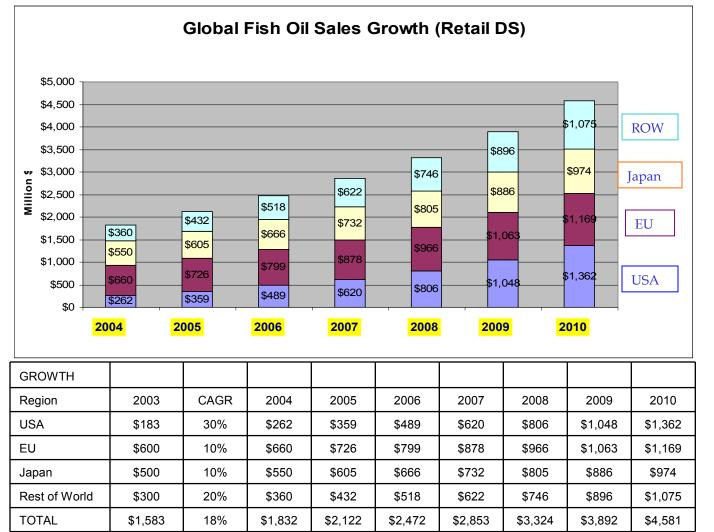


Future View

- Sources;
 - Marine; (Sources?, krill)
 - Fermentation; (Martek, Lonza, Others)
 - Plant; (Syngentia, Bayer, Dow, BASF)
- **Technology;** Forms development, clear beverages, extruded cereals, better stability. These are **not** forgiving lipids. Need hand holding and support to food companies.
- **Consolidation;** RM producers and technology providers or marketers?
- New Science: Gene signaling, diabetes, bones, cancer, as delivery molecules
- **Regulatory:** RDI's, health claims, will be there just time



Market Forecast for Fish Oil Sales by Region (\$MM) (Retail supplements)





Copyright Ceres Consulting 2008

Source: NBJ & Customized research

Market Forecast Functional Foods

- Anybody's guess:
- Frost and Sullivan EU analysis, ingredient market growing at 24% and estimated \$1.6 billion in 2014
- Packaged Facts 2007, US market FF \$2 billion, growing to \$7billion by 2011

If we believe the global EPA/DHA ingredient market is \$700 million today (excluding infant foods), this is now a larger market than many vitamin markets for human use, and it is really only just starting to become mainstream for functional foods.



Thank You.....Questions?

Contact information:



Ian Newton Ceres Consulting,

Markham, Ontario Canada.

905-471-3173

ian@ceresconsulting.com www.ceresconsulting.com

